# ANGRY BALLS




# MATERIAL



#### You need:

- Balloons
- Sand
- Flour
- Rice
- Spoon
- Fullon
- Sticks
- Scissors
- Tape
- Pen



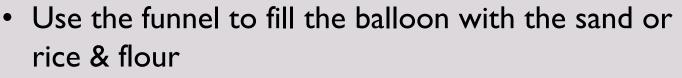
#### Preparation:

Inflate the balloon and let the air leave again

# **FIRST STEPS**








- The sticks help you fill the balloon up
- Cut off the end of the balloon but leave circa I cm



### **NEXT STEPS**



Close the opening with tape



Grab another balloon, cut the end off completely



Put the second balloon over the first balloon

### RESULTS



You can paint your angry ball however you like it now Or You can add a third balloon to add more colour and stability



